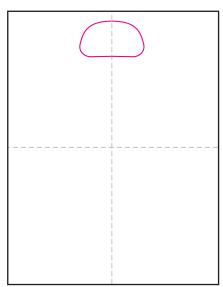
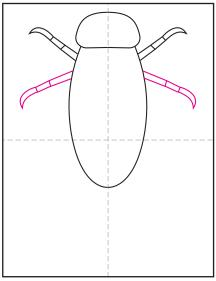
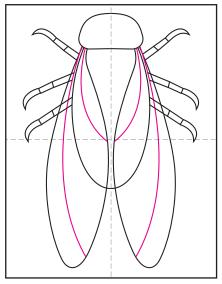
Draw a Cicada



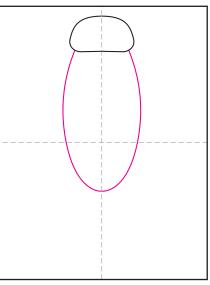
1. Start with a flat oval head.



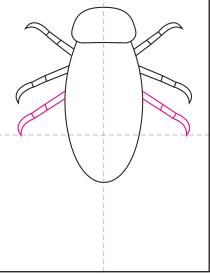
4. Draw middle pair of segmented legs.



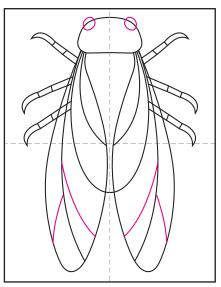
7. Draw two matching curves in wings.



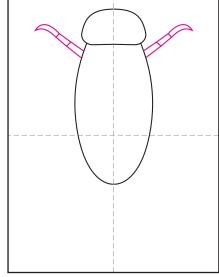
2. Add oval body below.



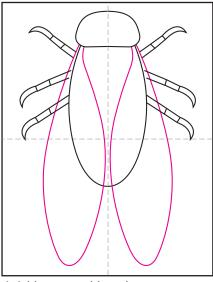
5. Draw back pair of segmented legs.




8. Add smaller curves in wings and eyes.



3. Draw front pair of segmented legs.



6. Add two matching wings on top.



9. Trace with a marker and color.

Cicada

